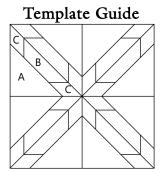
## Hunter Star

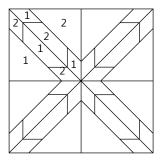
A Quilter's Design Board pattern from jinnybeyer.com



Hunter Star, Aunt Martha, Quilt Lover's Delights. For more information on this block see The Quilter's Album of Patchwork Patterns by Jinny Beyer, published by Breckling Press, September, 2009.



Fabric Placement











Make 4 for each block



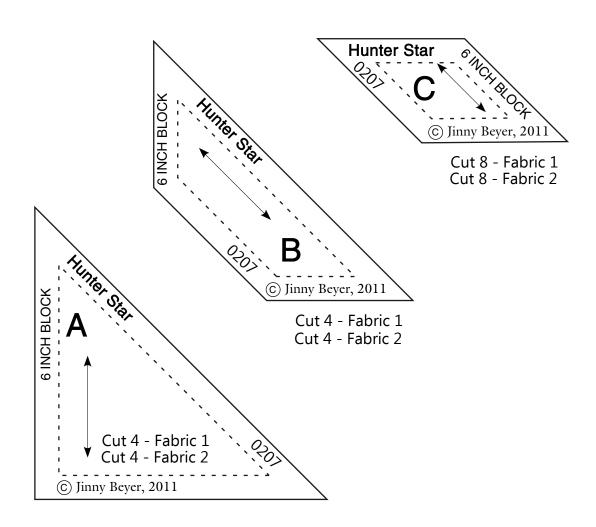




The fabrics used in this block are from the Jinny Beyer Palette Fabric Collection and other Jinny Beyer prints. Exact duplication of the block will depend on the availability of the prints. The design of the pattern shown here is a 10" block. Different fabric placement will occur when making the block in one of the other two sizes.

Make 2 for each block

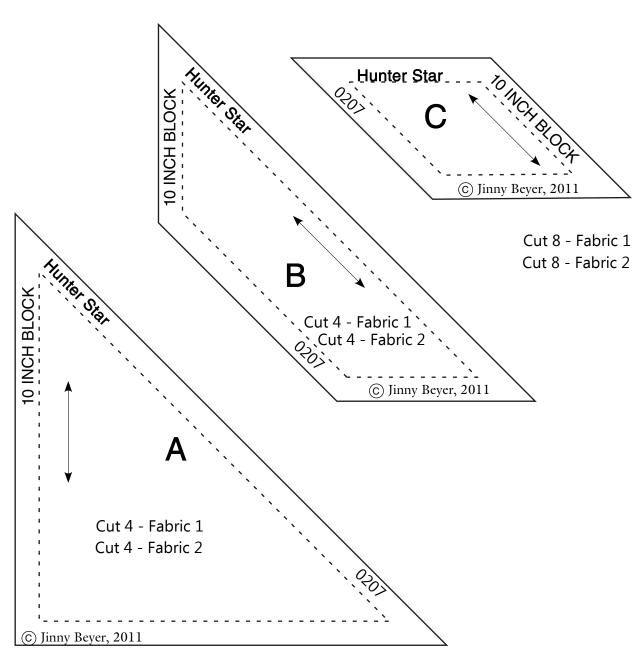
## Hunter Star A Quilter's Design Board pattern from jinnybeyer.com



As drawn, templates should be placed on the right side of the fabric. After printing, check to make sure that the following line is two inches long.



## Hunter Star A Quilter's Design Board pattern from jinnybeyer.com



As drawn, templates should be placed on the right side of the fabric. After printing, check to make sure that the following line is two inches long.

## Hunter Star A Quilter's Design Board pattern from jinnybeyer.com

